Product Information Packet

Model AHP-300CPHC

Solid State Heat/Cool Cold Plate

Part #1-7094-1-000

Thank you for your purchase. Information has been enclosed regarding the installation, specifications, and wiring of your solid-state assembly. Please read and follow all instructions carefully before installation. Only qualified technicians should install this equipment.

If you have any questions regarding your equipment, please do not hesitate to call us at 773-342-4900, and we will be happy to assist you. We are open from 8:30 am-5:00 pm Central Time.

Included in this packet you will find:

Product Literature and Specifications

Assembly Drawing # 301-B-A48

Wiring Drawing # 301-B-E49

Installation Drawing # 301-B-F5

Warranty Information



AHP-300CP AHP-150CP

Thermoelectric Cold Plate

General Purpose VDC Input

Air Cooled

FEATURES

- Direct contact cooling as much as 56 °C below room temperature
- No compressor, fluorocarbons or filters
- Virtually maintenance-free operation
- Mounts in any orientation
- Works with TC-3500



INCLUDES

- Cold plate accessory tapped holes
- Machined surface
- Terminal strip for wire hook up



SPECIFICA	ATIONS AHP-3	NS AHP-300CP							
MODEL	PART NUMBER	NOTES	PERFORMANCE RATING BTU/HR	VOLTAGE VDC	CURRENT AMPS.	WEIGHT LBS. (KG)	TEMP. CONTROL	OPERATING AMBIENT °C	
AHP-300CP	1-7097-0-000	Cool only	290-330	12/24/48	12/6/3	6(2.7)	none	-10/+70	
AHP-300CPHC	1-7094-1-000	Heat/Cool	290-330	12	12	6(2.7)	none	-10/+70	
AHP-300CPHC	1-7095-1-000	Heat/Cool	290-330	24	6	6(2.7)	none	-10/+70	
VHD-3UUCDHC	1_7097_1_001	Heat/Cool Rev Pol *	200-330	12/2///2	12/6/3	6(2.7)	nono	- 10/⊥70	

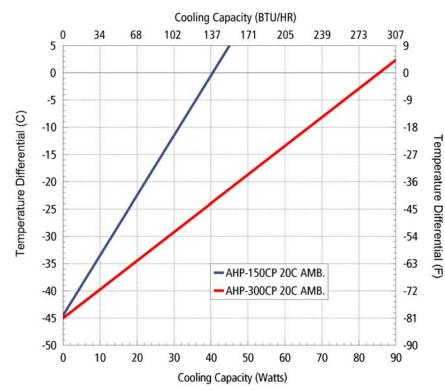
SPECIFICATIONS AHP-150CP									
MODEL	PART NUMBER	NOTES	PERFORMANCE RATING BTU/HR	VOLTAGE VDC	CURRENT AMPS.	WEIGHT LBS. (KG)	TEMP. CONTROL	OPERATING AMBIENT °C	
AHP-150CP	1-8098-0-000	Cool only	140-160	12/24	6/3	2.5(1.2)	None	-10/+70	
AHP-150CPHC	1-8094-1-000	Heat/Cool	140-160	12	6	2.5(1.2)	None	-10/+70	
AHP-150CPHC	1-8095-1-000	Heat/Cool	140-160	24	3	2.5(1.2)	None	-10/+70	
AHP-150CPHC	1-8098-1-001	Heat/Cool Rev. Pol*	140-160	12/24	6/3	2.5(1.2)	None	-10/+70	

Note: Options for temperature control, consult factory.

See also, "Power Supplies", P. 117

^{*} Reverse polarity unit can be used with external TC-3500 controller see P. 112

PERFORMANCE CURVE



AHP-300CP

ENVIRONMENTS

Bench Top, Laboratory, Industrial

COOLING CAPACITY

85 Watts @ 0 °C Δ T

AHP-150CP

ENVIRONMENTS

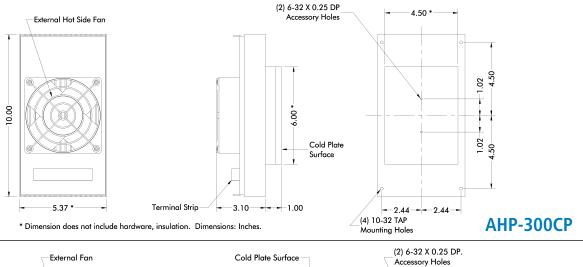
Bench Top, Laboratory, Industrial

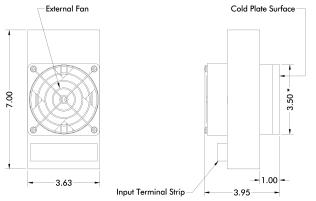
COOLING CAPACITY

40 Watts @ 0 °C Δ T

Equation of line: y=∆T(°C) x=Capacity (Watts)								
Ambient Temp	20°C	40°C	60°C					
300CP Cold Plate	y=.526x-45.0	y=.526x-48.0	y=.526x-51.0					
150CP Cold Plate	y=1.1x-44.5	y=1.1x-48	y=1.1x-51.5					

DIMENSIONS

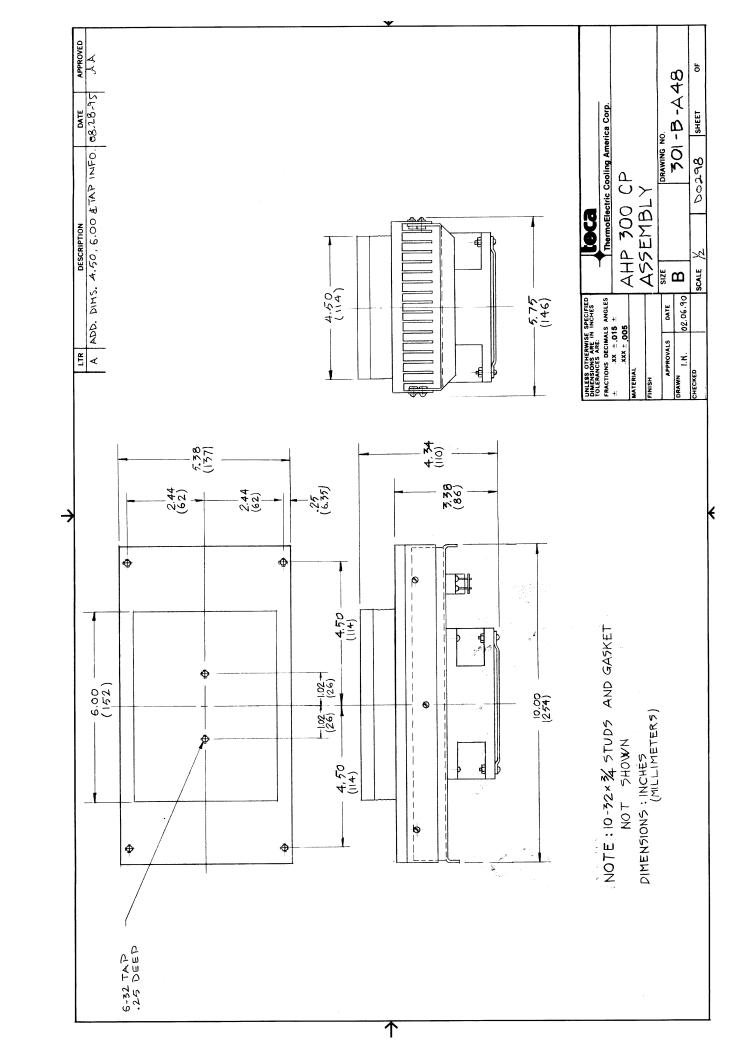


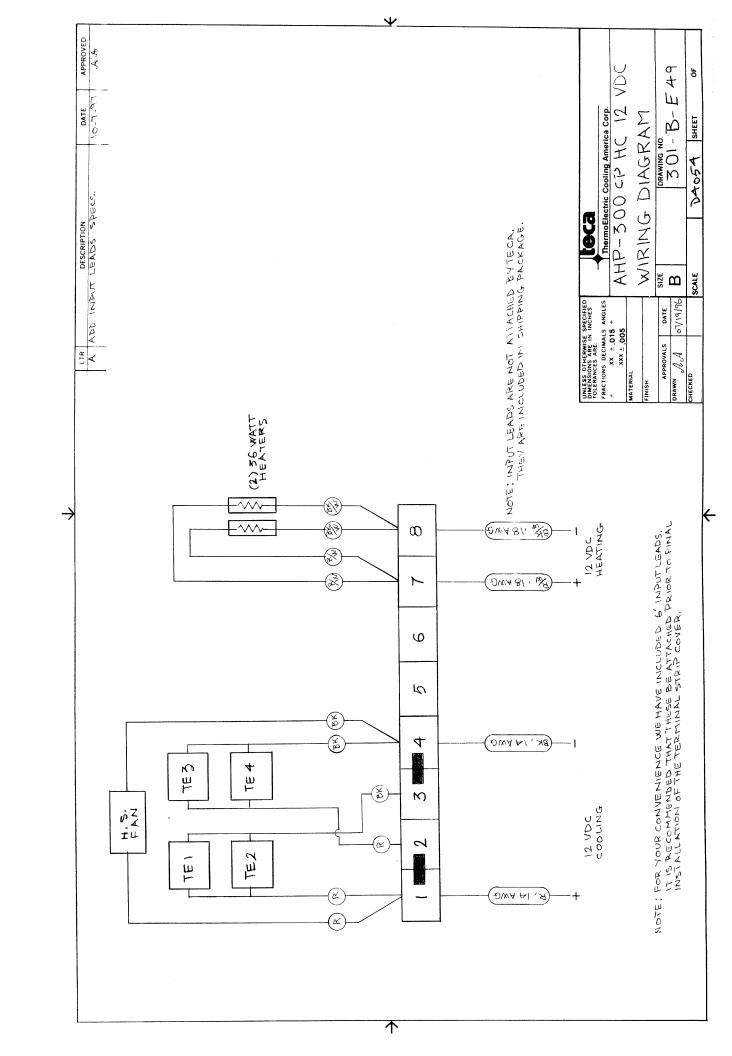


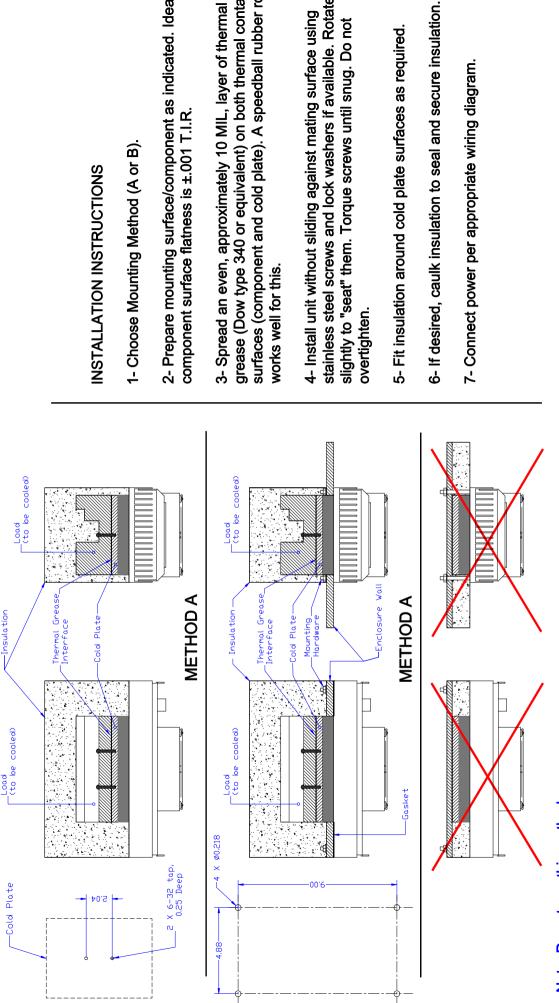
-2.00*--2.90 -(4) 8-32 TAP Mounting Holes

* Dimension does not include hardware, insulation. Dimensions: Inches.

AHP-150CP







Over compression may cause irreversible damage Note: Do not use this method.

to the thermoelectrics and void the warranty.

JATE: 01/13/2010 DRAWN BY: AA ≸ 01/13/2010 A Redrawn in CAD.

APPROVED

REV LEVEL SHEET

301-B-F5

DNIWARIO

MASTER: MASTER

D0371

THERMOELECTRIC COOLING AMERICA CORP.

INSTALLATION INSTRUCTIONS

AHP-300CP

INFORMATION DISCLOSED INVESS OTHERWAS SPECIFED PHENERINS OF TOWN OF TEXT OF HENCE OF THE OFFICE OF THE OFFICE OF THE OFFICE OFFI

INSTALLATION INSTRUCTIONS

- Choose Mounting Method (A or B).
- 2- Prepare mounting surface/component as indicated. Ideal component surface flatness is ±.001 T.I.R.
- surfaces (component and cold plate). A speedball rubber roller grease (Dow type 340 or equivalent) on both thermal contact works well for this.
- stainless steel screws and lock washers if available. Rotate slightly to "seat" them. Torque screws until snug. Do not overtighten.
- 5- Fit insulation around cold plate surfaces as required.
- 6- If desired, caulk insulation to seal and secure insulation.
 - 7- Connect power per appropriate wiring diagram.

LIMITED WARRANTY

In the event a defect in material or workmanship is discovered in any of TECA's products within one year after the date they are delivered to Buyer. and if: (a) TECA is notified of the defect in writing by certified mail within 14 days of the date of discovery; (b) TECA may then either, at its sole discretion, inspect the product at Buyer's location, or require that the product be made available at Buyer's expense at TECA's premises for TECA's inspection within 14 days of the date of notification; and (c) the products are defective and the defects result from faulty materials and/or workmanship and not in any way from accident, misuse, misapplication, mishandling, modification, or alteration by the Buyer or the shipper, then TECA shall, at its sole option, repair or exchange defective products free of charge to Buyer, or credit to buyer the price of the defective products. ALL OTHER WARRANTIES, EXPRESS OR IMPLIED, ARE EXCLUDED, INCLUDING BUT NOT LIMITED TO THE IMPLIED WARRANTIES OF MERCHANTABILITY AND FITNESS FOR A PARTICULAR PURPOSE. IN NO EVENT SHALL TECA BE LIABLE FOR ANY CLAIM BASED UPON BREACH OF EXPRESS OR IMPLIED WARRANTY OR ANY OTHER DAMAGES WHETHER SPECIAL, INDIRECT, INCIDENTAL, CONSEQUENTIAL, LOST PROFITS, BUSINESS INTERRUPTION, OR LOSS OF BUSINESS OR CUSTOMER RELATIONSHIPS.

RETURNED GOODS, RESTOCKING CHARGES

In order to return merchandise for any reason (repair, replacement, or credit) a return authorization number must be issued by TECA. New merchandise may not be returned for credit beyond 60 days from shipment. Charges for incidental or other damages may also be made. All returned goods must be sent freight prepaid. A restocking charge of 15% will apply. On special equipment and custom modified equipment orders, additional incremental cancellation charges may be made.